

TABLE OF CONTENTS

1. VILLAGE CHARACTERISTICS AND INFRASTRUCTURE
A. SIZE, CASTE COMPOSITION AND POLITICAL STRUCTURE
2. ACCESS TO FACILITIES
A. ACCESS TO FACILITIES
B. ACCESS TO EDUCATION5
C. ACCESS TO HEALTH
3. AGRICULTURE AND FORESTRY
A. LAND AND IRRIGATION
B. FORESTRY10
4. EMPLOYMENT AND MIGRATION
A. PREVAILING WAGES11
B. MIGRATION
5. PROGRAMS AND ORGANIZATIONS
6. CHANGES OVER TIME
7. VISITS
A. ANGANWADI CENTER15
B. PUBLIC PRIMARY SCHOOL
C. PRIMARY HEALTH POST17
D. PDS SHOP

BRIEF DESCRIPTION OF VILLAGE:

SECTION 1. VILLAGE CHARACTERISTICS AND INFRASTRUCTURE PART A							SIZE, CASTE COMPOSITION AND POLITICAL STRUCTURE				
1.	NAME OF STATE:						UTTAR PRADESH ASK THE F BIHAR, SKIP TO NEXT PAGE	OLLOWING QUES	STIO		
2.	NAME OF DISTRICT:					8.	To what caste does the Pradhan belong	?			
3.	NAME OF VILLAGE:						CASTE:				
	NUMBER OF HOUSEHOL (MOST RECENT EST		AGE:]			CASTE CODE			
	YEAR OF ESTIMATE:]	9.	Is the Pradhan a woman?				
.	Has the population of the v	village grown or de	creased over the past 10 ye	ears?	_		YES NO				
	LESS PEOPLE NO CHANGE MORE PEOPLE	2				10.	Is the Pradhan from a scheduled caste? YES NO	1			
7.	Please rank the four or five their rankings in terms of la	e important castes i and ownership	n the village, in terms of n	umbers, as v	vell as	11.	For how many years has the current Pr	adhan been in office?	_		
	RANK IN ORDER OF IMI i.e. MOST POPULOUS=1,		ERMS OF POPULATION,	,				YEARS			
	NEXT RECORD THE RAI	NK OF THE GRO	UP IN TERMS OF:								
	A. TOTAL AMOUNT OF B. AVERAGE SIZE OF L										
	GIVE RANKINGS ON A S HIGHEST RANK	SCALE OF 1,2,3	, WHERE 1 CORRESPO	NDS TO TH	ΙE						
	CASTE	CASTE CODE	APPROX NO. OF HOUSEHOLDS	А	В						
1											
2											
4											
5											
6											
7											

S

CASTE:		
	CASTE CODE	
lhan a woman?		
YES1 NO2		
than from a scheduled caste?		
YES1 NO2		
nany years has the current Pradha	n been in office?	



SECTION 1. VILLAGE CHARACTERISTICS AND INFRASTRUCTURE PART A

SIZE, CASTE COMPOSITION AND POLITICAL STRUCTURE

LIST ALL THE TOLAS/BUSTEES IN THIS VILLAGE. THEN ASK QUESTIONS 12-17.

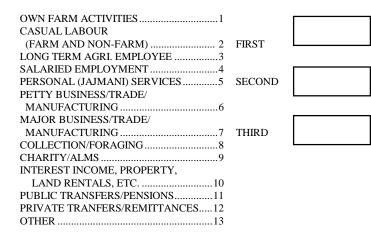
		12.		13.	14.	15.	16.	17.			
LIST ALL THE TOLAS/BUSTEES		most numerous castes h in this tola/bustee?		How many households are there in the tola / bustee?	What percentage of these households have members earning income from from activities outside the village?	What percentage of children of school age in this tola go to primary school? ALMOST ALL. 1 > HALF 2 ABOUT HALF. 3 > HALF 4	Is the tola/bustee electrified ? YES 1 NO 2	DRINK there tola/ LIST ORDER PRIVA PRIVA HZ PUBLI	in thi bustee? WATER S OF IME TE TAPS TE TUBE ANDPUMP C TUBEW	CER] a SOURCES PORTANCE S WELL /	IN 1 2
						ONLY A FEW. 5				••••	
			1			NONE 6			1	1	.
TOLA/BUSTEE	CODE	FIRST	SECOND	NUMBER OF HOUSEHOLDS	PERCENTAGE	PERCENTAGE		A	В	С	D
	01										
	02										
	03										
	04										
	05										
	06										
	07										
	08										
	09										
	10										

NOTE: TOLA CODES 01 - 10 LISTED ABOVE ARE TO BE USED IN SECTION 0 OF THE HOUSEHOLD QUESTIONNAIRE, AS WELL AS IN ALL OTHER PARTS OF THE VILLAGE QUESTIONNAIRE WHERE A TOLA CODE IS REQUIRED.

SECTION 1. VILLAGE CHARACTERISTICS AND INFRASTRUCTURE PART B

ECONOMY AND INFRASTRUCTURE

1. Which are the sources of livelihood for households in this village (both in cash and in kind)? ASK FOR THE THREE MOST IMPORTANT SOURCES:



Approximately what share of households in the village have a significant off-farm source of livelihood?

PERCENTAGE OF HOUSEHOLDS

3. Is this village electrified?

YES.....1 NO.....2 (→7)

4. What percentage of the households in the village have electricity?

PERCENTAGE OF HOUSEHOLDS

5. For how many years have households in this village had electricity?

YEARS



6. How many hours per day do households in the village get electricity?

HOURS PER DAY GOOD MONTH:

HOURS PER DAY BAD MONTH:

7. What are the three most common sources of drinking water in the village as a whole:

PIPED WATER	1
HAND PUMP	2
PROTECTED WELLS	
DUG WELL/OPEN WELL	
PONDS, CANALS, STREAMS	
OTHER	6

8. How many public hand-pumps are available in the village? And how many of these are currently operating?

HANDPUMPS AVAILABLE



HANDPUMPS CURRENTLY OPERATING

9.

Was there a shortage of water in any of the following months? YES.......

NO2

MONTH		MONTH		MONTH		MONTH	
1. JAN		4. APRIL		7. JULY		10. OCT	
2. FEB		5. MAY		8. AUG		11. NOV	
3. MARCH		6. JUNE		9. SEPT		12. DEC	

10. What type of disposal system for liquid waste does the village have?

CLOSED DRAINS....1 OPEN DRAINS.....2 NONE3



- 11. Is any part of this village, such as the main hamlet, accessible by road?
 - NO, TRAIL ONLY1 (→NEXT SECTION) YES, KATCHA ROAD2 YES, PAVED ROAD......3 YES, PUCCA (TAR) ROAD4

13.

During which months is the road not accessible to vehicles?

ACCESSIBLE.....1

NOT ACCESSIBLE2

MONTH		MONTH		MONTH		MONTH	
1. JAN		4. APRIL		7. JULY		10. OCT	
2. FEB		5. MAY		8. AUG		11. NOV	
3. MARCH		6. JUNE		9. SEPT		12. DEC	

SECTION 2. ACCESS PART A

ACCESS TO FACILITIES

	1.	2.	3.	4.	5.	
	Is there one or more [FACILITY] in this village? YES1 NO2 (→3)	 Which tola / bustee is the[FACILITY] located in? USE CODES FROM SECTION 1A →NEXT FACILITY 	How far is the closest [FACILITY]?	What is the usual form of transport available to reach this [FACILITY]? FOOT1 HORSE / BULLOCK CART2 CYCLE/RICKSHAW3 MOTORIZED TRANSPORT4 TRAIN5 FOOT/VEHICLE6 OTHER7	How long does it take to reach the closest[FACILITY] usi this mode of transport from th center of the village? REPORT TIME ONE WAY	
FACILITY		TOLA CODE	KM		HOURS	MINUTES
Bus stop						
Telephone service						
Police station						
PDS/fair price shop						
Bank branch office / cooperative						
Anganwadi center						
Public primary school						
Middle school						
Secondary school						
Chemist						
Quack						
Private doctor/clinic						
PHC / CHC / sub-center						
Hospital						

SECTION 2. ACCESS PART B


ACCESS TO EDUCATION

	1.	2.	3.	4.		5.	
LIST ALL SCHOOLS PRESENT IN THE VILLAGE:	Which tola / bustee is the [FACILITY] located in? USE CODES FROM SECTION 1A	What kind of school is it? GOVERNMENT 1 GOVT. AIDED 2 RECOGNIZED PRIVATE 3 UNRECOGNIZED PRIVATE 4 RELIGIOUS NON- FORMAL 5	For how many years has the school been operating?	What are the lowest a offered in this school? NURSERY CLASS PRIMARY, CLASS 1 PRIMARY, CLASS 2 PRIMARY, CLASS 3 PRIMARY, CLASS 3 PRIMARY, CLASS 5 LOWER SEC. CLASS LOWER SEC. CLASS LOWER SEC. CLASS SECONDARY, CLASS	0 1 2 3 4 5 5 5 6 6 6 5 7 7 5 8 8 5 8 8 8 5 8 5 8 5 8 5 8 8 8 8 8 8 8 8 8 8 8 8 8	Approximately students are pre in this school?	
NAME OF SCHOOL	TOLA CODE		YEARS	LOWEST	HIGHEST	BOYS	GIRLS
01							
02							
03							
04							
05							
06							
07							
08							
09							
10							


SECTION 2. ACCESS PART B

ACCESS TO EDUCATION (CONT.)

6. About what proportion of the children of primary school age (6-10 years) in this village are enrolled in school? That is, is it....



7. What are the main schooling problems in this village?



SECTION 2. ACCESS PART C

ACCESS TO HEALTH

	1.	2.	3.	4.		
	How far would a person have to travel in order to receive the following health services: REPORT	Would this be at a public or private facility?	What is the usual form of transport available to reach this[FACILITY]? BUS	How long take to rea place using mode of tr from the co the village	ch this g this ansport enter of ? SIMPL	ΕD
	ONE WAY	PUBLIC1		REPOR		
	DISTANCE	PRIVATE2	ABOVE 4	TAKEN	N ONE AY (
HEALTH SERVICE	КМ			HRS	MIN.	
1. Complicated deliveries						
2. Injections						
3. Minor surgery / stitches						
4. Treatment of broken bones						
5. Treatment of tuberculosis						

5. If people in this village had a health problem, what percentage would approach the nearby PHC?

ALMOST NONE	1
LESS THAN 25 PERCENT	2
25 - 50 PERCENT	3
50 - 75 PERCENT	4
ALMOST ALL	5

5. If you approached the PHC with a health problem, what / who would you expect to generally be available:

YES, MOST OF THE TIME	1
YES, SOMETIMES	2
NO	3

A. DOCTOR

B. AUXILLIARY STAFF

C. MEDICINES

D. SIMPLE DIAGNOSTIC TESTS (Blood, urine, stool, etc.)

SECTION 3. AGRICULTURE AND FORESTRY PART A

LAND AND IRRIGATION

1. What is the average price of the following types of land in this area?

	UNIT:	PRICE PER UNIT:
TYPE OF LAND		Rs.
IRRIGATED	ACRE	
NON IRRIGATED	ACRE	
GARDEN PLOT	ACRE	

2. During the past 12 months, approximately what percentage of land in this village was on crop-share / rent?

PERCENTAGE OF LAND

3. What is the most common practice of rental arrangement of land in this village?

SHARECROPPING ...1 FIXED RENTING2 $(\rightarrow 7)$

4. What percentage of the output of the main crop is given to the landlord?

PERCENTAGE OF OUTPUT

5. Is it common practice for the land owner to share provides any agricultural inputs with the sharecropper?

YES	.1
NO	.2 (→7)

6. Which inputs are shared:

YES1 NO2
A. FERTILIZER
B. IRRIGATION
C. SEEDS
D. MANURE

E. HIRED LABOR

7. Approximately what percentage of households in the village have members who work as rural laborers?

PERCENTAGE OF HOUSEHOLDS

8. Approximately what percentage of households in the village are completely landless?

PERCENTAGE OF HOUSEHOLDS

- 9. Approximately what percentage of cultivable land in the village is irrigated?

ASK THE FOLLOWING QUESTIONS REGARDING IRRIGATION SOURCES IN THE VILLAGE

	10.	11.	12.
IRRIGATION SOURCE	Approximately what percentage of land in the village is irrigated from [SOURCE OF IRRIGATION]? USE CODES PROVIDED IN Q.9	Is the [SOURCE OF IRRIGATION] seasonal or year round? SEASONAL1 YEAR ROUND2	Is water from [SOURCE OF IRRIGATION] in plentiful supply? YES
Canal			
Public tubewells			
Private tubewells			
Lakes, ponds, ahars, etc.			
River			
Traditional wells			

SECTION 3. AGRICULTURE AND FORESTRY PART A

LAND AND IRRIGATION (CONTINUED)

13. What proportion of agricultural land in the village suffers from:

A. FLOOD PRONENESS

B. ALKALINITY

C. WATERLOGGING

D. SOIL EROSION

ALMOST NONE	1
LESS THAN 25 PERCENT	2
25 - 50 PERCENT	3
50 - 75 PERCENT	4
ALMOST ALL	5

LIST, IN ORDER OF IMPORTANCE, THE MAIN CROPS IN THE VILLAGE

		14.	15.
		During the past 12 months, what was the average yeild per acre of [CROP]"	What was the price at which [CROP] was sold?
CROP	CODE	KG. PER ACRE	RUPEES PER 100 KG.

SECTION 3. AGRICULTURE AND FORESTRY PART B

FORESTRY

1. What are the most commonly used cooking fuels for households in this village?

LPG OR PIPED GAS	1		
LOCALLY PRODUCED GAS	2	FIRST	
ELECTRICITY	3		
KEROSENE	4		
COAL	5		
FIREWOOD	6	SECOND	
COW DUNG CAKES	7		
LEAVES/STRAW/THATCH	8		
OTHER	9		

2. Is there a forest near this village?

YES.....1 NO.....2 (→5)

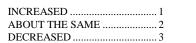
3. How far is the forest?

RECORD ONE WAY WALKING TIME.





4. Has the area under forests around the village / settlement increased or decreased or remained the same over the past 5 years?



		1

5. Do people in the village collect firewood?

YES	1	
NO	2	(→8)

6. Where do most people collect firewood?

COMMUNITY MANAGED FOREST1	
GOVERNMENT FOREST	
OWN LAND	
VILLAGE COMMON AND	
WASTE LAND 4	
OTHER5	

7. Has the time taken to collect an average load increased/ decreased/ remained the same over the past 5 years for the people in this village?

INCREASED SUBSTANTIALLY	1
INCREASED A LITTLE	2
ABOUT THE SAME	3
DECREASED A LITTLE	4
DECREASED SUBSTANTIALLY .	5

8. Have trees been planted in this area in the past 5 years?

) PRIVATELY	

(B) BY THE COMMUNITY

(C) BY THE GOVERNMENT

SECTION 4. EMPLOYMENT AND MIGRATION PART A

PREVAILING WAGES

		1.	2.								
		Is[TYPE OF WORK] paid on a daily wage basis or piece rate basis in general? DAILY WAGE 1 PIECE RATE (PER UNIT LAND)2 PIECE RATE (CROP SHARE) 3 BOTH (1 & 2 OR 1 & 34	FOR PIECE	RATE WORK VHERE MUL' T FORM OF F HE TOTAL NU DAILY CASH	UMBER OF MI	CONVERSION OF PAYMEN EALS/SNACKS PAYMENTS	INTO DAILY F ARE USED, S RECEIVED IN THE SECC	REPORT WAG EACH DAY IN OND AND THI	GE RATES IN N COLUMN 1, RD COLUMN.	AND THE	HE MOST
TASK		1 00 5	MALE FEMA			FEMALE		CHILD (10-14 YEARS)			
TYPE	CD		NO . OF MEALS	CASH	IN-KIND	NO . OF MEALS	CASH	IN-KIND	NO . OF MEALS	CASH	IN-KIND
Prevailing agri. wages	1										
Ploughing	2				1						
Hoeing	3										
Weeding	4		-								
Paddy transplanting	5				1						
Harvesting of wheat	6										
Harvesting of paddy	7										
Harvesting of grams	8										
Harvesting of p. peas	9										
Digging of potatoes	10				1						
Winnow.: wheat/paddy	11										
Construction	12										
JRY, EAS, etc.	13										
Skilled work	14							1			

SECTION 4. EMPLOYMENT AND MIGRATION PART B

MIGRATION

OUT MIGRATION:

	1.	2.			4.												5.
			3.		ч.												5.
	List the types of work for	Approx. how	Where do they mostly	ro to	Which	monthe	f the yes	r do rac	ple leave	thic willo	ga to go	work also	whore?	That is d	o noonlo	laava	What agos are most
NT.		11	Where do they mostly go to					a do pec	opie leave	uns vina	ge to go	work else	where?	i nat is, u	o people	leave	What ages are most
	which people in this village	many individuals	find this type of work?		1n[M	[MONTH]?							of the people who				
	leave temporarily during	leave?											leave?				
С	certain times of the year to		SAME DISTRICT	1													
1	look for work elsewhere.	OTHER DISTRICT, YES1													15-25 YEARS1		
Ν			SAME STATE	2		NO2								26-50 YEARS2			
U	LEAVE BLANK IF PEOPLE		OTHER DISTRICT,											OVER 50 YEARS.3			
M	DO NOT MIGRATE OUT		OTHER STATE	3													
B	FOR WORK		OUTSIDE INDIA														
Б	TOK WORK		URBAN 1														
R	LIST ALL ACTIVITIES		RURAL 2	/									~ ~ ~ ~				
	DESCRIPTION		LOCATION	U/R	JAN	FEB	MAR	APR	MAY	JUN	JUL	AUG	SEP	OCT	NOV	DEC	
1																	
-																	
2																	
3																	
-																	
4																	
5																	
э																	

IN MIGRATION:

×	6.	7.	8.		9.												10.
L I N E	List the types of work for which people come to this willage for work? That is, do people come in from? Which months of the year do people come to this village for work? That is, do people come in[MONTH]?										What ages are most of the people who come?						
N U M B E R	certain times of the year to look for work. LEAVE BLANK IF PEOPLE DO NOT MIGRATE IN FOR WORK LIST ALL ACTIVITIES		SAME DISTRICT OTHER DISTRICT, SAME STATE OTHER DISTRICT, OTHER STATE OUTSIDE INDIA1 RURAL2	2		YES1 NO2						15-25 YEARS 1 26-50 YEARS 2 OVER 50 YEARS . 3					
	DESCRIPTION		LOCATION	U/R	JAN	FEB	MAR	APR	MAY	JUN	JUL	AUG	SEP	OCT	NOV	DEC	
1																	
2																	
3																	
4																	
5																	

SECTION 5.

04 05

PROGRAMS AND ORGANISATIONS

1. Has there been any	government-supported	employment	scheme in this	village over the p	past 12 months?	
VEC		1				

in any government supported emp	noyment sene
YES1	
NO2	2 (→10)

2.	3.	4.	5.	6.		6.		7.		8.	9.		
LIST ALL THE PROGRAMS, AND THEN ASK Q. 3-9.	Type of program? JRY1 EAS2 Other3	How much money was allocated?	Were any local people hired to work under the scheme? YES 1 NO 2		How many people? NO. PEOPLE				nany	At what wage?		What was built? ROADS1 HOUSING2 WATER SYSTEM 3 OTHER4	
		Rs.		MEN	WOMEN	DA MEN	AYS WOMEN	Rs. PE MEN	R DAY WOMEN				

10. Are there other Government or NGO sponsored development programs/projects in this village? YES......1

 $(\rightarrow PART B)$ NO.....2

11.		12.	13.		14.	15.
LIST THE PROGRAMS/PROJECTS, AND THEN ASK Q. 12-15.		What type of program/project is it? USE CODES PROVIDED AT SIDE	Sponsored by: GOVERNMENT 1 GOVT./FOREIGN 2 NGO		Is this program for everyone? YES1 NO2 (→NEXT)	Whom is it for? POOR1 LANDLESS2 WOMEN3 SC/ST4 OTHER5
L/NO	NAME OF PROJECT	CODE	NAME OF ORGANIZATION	CODE		
01						
02						
03						

PROGRAM/PROJECT CODES
EDUCATION1 HEALTH/NUTRITION/
FAMILY PLANNING 2 DRINKING WATER
AGRICULTURE 4 IRRIGATION 5
FORESTRY 6 TRANSPORT/COMMUN 7
POWER
OTHER9

SECTION 6.

CHANGES OVER TIME

1. Relative to ten years ago, is this village now:

BETTER OFF1	
SAME	
WORSE OFF	

2. Why?

LIST THE THREE MOST IMPORTANT REASONS

PUBLIC IRRIGATION	
PRIVATE IRRIGATION	2
AGRICULTURAL PRODUCTIVITY	FIRST
WAGE RATES	Ļ
SOCIAL CONDITIONS	i
POLITICAL CONDITIONS	5
OUTSIDE JOBS	SECON
ACCESS TO DRINKING WATER	3
ACCESS TO HEALTH FACILITIES)
ACCESS TO EDUCATION FACILITIES 10)
ACCESS TO ROADS11	
ACCESS TO ELECTRICITY12	2





a. _____

b. _____

c.

SEC	TION 7. VISITS PART A	ANGANWADI CENTER		
1.	Is there an Anganwadi/balwadi center in this village?	9. What services are available to	oday to children and mothers?	
	YES1 NO2 (→NEXT PART)	(a)) Food supplements	
2.	For how many years has the center been operating?	(b)) Pre-school education	
	NO. OF YEARS:	YES 1	L	
3.	How many days in the past 30 days was the center operating?) Growth monitoring	
	No. OF DAYS:	(d)) Health checkups	
4.	Is the anganwadi worker from the Block?		L	
	YES1 NO2	(e)) Maternal care	
5.	Has she received any training in the last 12 months?			
	YES1 NO2			
6.	What is her caste?			
	USE CASTE CODES FROM HOUSEHOLD QUESTIONNAIRE			
7.	Does anyone from the village work as a volunteer in the center?			
	YES1 NO2			
8.	Is the Anganwadi/balwadi center open today?			
	YES1 NO2 (→NEXT PART)			

SECTION 7. VISITS PART B

PUBLIC PRIMARY SCHOOL

1. For how many years has the school been operating?

NO. OF YEARS

2. How many students are presently enrolled in the school?

	BOYS	GIRLS	TOTAL
TOTAL			
STUDENTS			

3. How many students actually attended school on the day of the visit?

	BOYS	GIRLS	TOTAL
TOTAL			
STUDENTS			

4. On average, what percentage of students who begin Class 1 will actually complete Class 5 (that is, what percentage of the students enrolled in the school are expected to complete their primary education)?

PERCENTAGE BOYS

PERCENTAGE GIRLS



SUPERVISOR: INSPECT THE PHYSICAL STRUCTURE OF THE SCHOOL, AND PROVIDE THE FOLLOWING INFORMATION:

5. TYPE OF STRUCTURE:

KATCHA/THATCH	1
KATCHA/TILE	2
SEMI-PUCCA	3
PUCCA	4

6. MAIN FLOORING MATERIAL:

MUD	1
BRICK	2
CEMENT, STONE, TILE	3
OTHER	4

7. Does the school have classrooms?

YES.....1 NO......2 (→10)

8. How many classrooms are there? NUMBER

- 9. Where are classes normally held? IN THE CLASSROOMS1 IN THE VERANDAH......2 SOME OTHER PLACE.......3
- 10. Does the school have usable blackboards? YES.....1 NO2

	12.	13.
	How many textbooks are required by students in [CLASS].?	What is the average cost of purchasing books during the school year for[CLASS]?
		LEAVE BLANK IF BOOKS ARE PROVIDED BY SCHOOL (i.e. ANSWER TO Q.21 IS 1)
CLASS	NUMBER OF BOOKS	RUPEES
Class 1		
Class 2		
Class 3		
Class 4		
Class 5		

14. How many teachers are currently teaching Classes 1-5?

NUMBER OF TEACHERS



15. How many teachers were present at the school on the day of the visit?

NUMBER OF TEACHERS

16. Does the school require that students wear uniform?

YES1	
NO2	

PRIMARY HEALTH CENTER

NAME OF FACILITY:

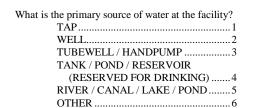
3.

For how many years has the facility been in operation? 1.

NO. OF YEARS

2. Does the facility have electric power?

> YES.....1 NO.....2




4. Does the facility have a separate latrine and washing area?

> YES.....1 NO.....2

Is there a working refrigerator in the facility? 5.

> YES.....1 NO......2

Does the facility have the following: 6.



(b) a blood pressure apparatus

7. Is there a registration fee for service at the facility?

YES	1	
NO	2	(➔9)

8. What is the registration fee charged?

Does the facility have a laboratory? 9.

YES.....1

NO......2 (→11)













RUPEES

10. Which of the following tests does the laboratory perform? If a fee is charged for the test, what is the fee?

	А.	В.
	Test performed?	Fee for test?
	YES1 NO2	
TYPE OF TEST		RUPEES
BLOOD TESTS		
URINE ANALYSIS		
STOOL ANALYSIS		
MALARIAL PARASITE		
PREGNANCY TEST		
MANTOUX TEST (TB)		

11. In the past 30 days, how much did the facility receive as payment for registration fees, and other charges (for medicines etc.) from patients?

IF THE PERSON IS UNABLE TO GIVE SEPARATELY FOR REGISTRATION FEES, AND OTHER CHARGES, PUT 'DK' AND FILL IN THE TOTAL COLUMN

	RUPEES
REGISTRATION FEES	
OTHER FEES	
TOTAL	

12. Does the facility have beds for in-patient care?

YES	. 1	
NO	. 2	(→14)

- How many beds are available? 13.
 - (a) for male patients?
 - (b) for female patients?
 - (c) in total (no distinction between male and female?





SECTION 7. VISITS PART C

PRIMARY HEALTH CENTER (CONTINUED)

- 14. On average, how many patients does the facility treat each day?
 - (a) on an in-patient basis (i.e., they sleep for at least one night at the facility)?
 - (b) on an out-patient basis (i.e. they are treated but do not stay overnight)?
- 15. At present, does the facility have the following types of medicines? (IF POSSIBLE, CHECK THE MEDICINE CHEST TO VERIFY THAT THE MEDICINES ARE ACTUALLY AVAILABLE)

YES......1 (a) Contraceptives NO2

(b) ORS (Jeevan Jal)

- (c) Analgesics (aspirin, paracetamol etc.)
- (d) Antibiotics (cotrimoxazol, penicillin, etc.)

(e) Anti-malarials (chloroquine etc.)

(f) Antehelmintic drugs (anti-worm drugs such as mebendazole)

(g) Iron tablets (ferrous sulfate etc.)

(h) Vaccines (BCG, DPT, Tetanus, Polio)

16. In the past 12 months, which of the above types of medicines were in short supply? LIST UP TO THREE IN ORDER OF IMPORTANCE, STARTING WITH THE ONE MOST IN SHORT SUPPLY. IF NONE, LEAVE BLANK.


(a) ______ (b) ______

(c) _____

17. How are injections given at the facility?

DISPOSABLE SYRINGES......1 GLASS SYRINGES......2 BOTH METHODS3

18. What sterilization method is most commonly used for sterilizing syringes and instruments at the facility?



	19.	20.
	List the three most common ailments that the children who come to this health facility for treatment have.	List the three most common ailments that the adults who come to this health facility for treatment have.
1		
2		
3		

21.		22.	23.	
emerge	e is a serious medical ency (such as complications at where is the person referred?	What is the mode of transport used to reach there?	How long does it take using the mode of transport?	
	ΓΙΕΝΤ IS NOT REFERRED VHERE, LEAVE BLANK.	FOOT1 HORSE/BULLOCK2 CYCLE/RICKSHAW 3 MOTORIZED TRANSPORT4 OTHER5	RECORD ONE WAY TIME.	
L/N	Place		HRS	MINS
1				
2				
3				
4				
5				

PRIMARY HEALTH CENTER (CONTINUED)

24. How many hours a week is the facility open?

NO. OF HOURS

	25.	26.	27.	28.	29.
	Does the facility have a position sanctioned for a [PERSONNEL]? YES	How many positions for [PERSONNEL] are sanctioned for this health facility?	How many of the total positions for [PERSONNEL] are filled in this health facility?	How many of the [PERSONNEL] are present in the facility today?	How many hours each week are the [PERSONNEL] available?
TYPE OF PERSONNEL		NUMBER	NUMBER	NUMBER	HOURS PER WEEK

Doctor			
Health Assistant			
Auxiliary Health Worker			
Auxiliary Nurse midwife			
Maternal and Child Health Worker			
Staff Nurse			
Village Health Worker			
Other			

SEC	TION 7. VISITS PART D		PDS SHOP
1.	Is there a PDS/Fair Price sh YES NO	1	
2.	In which tola/bustee is it loc COPY CODE FR	cated? OM SECTION 1A	
4.	What is the caste of the PD	S shopkeeper? DES PROVIDED INTHE	
6.	HOUSEHOLD	OUESTIONNAIRE	iys?
	YES NO		
7.	Which items?	RICE	
	YES1 NO2	WHEAT SUGAR	
		KEROSENE EDIBLE OILS	

8. Are supplies sufficient to meet the quotas of local residents?

YES1	
NO2	